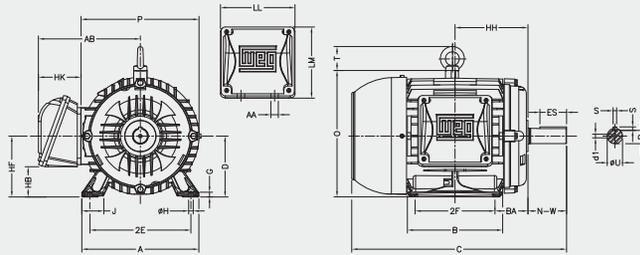


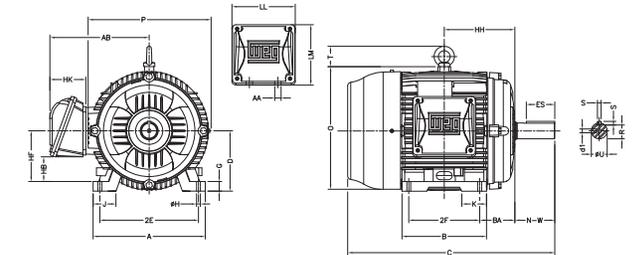
Datos Mecánicos

W22 - Estructuras Mecánicas

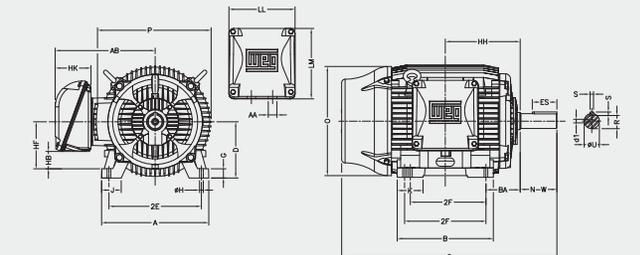
Amazon 143T a 184T



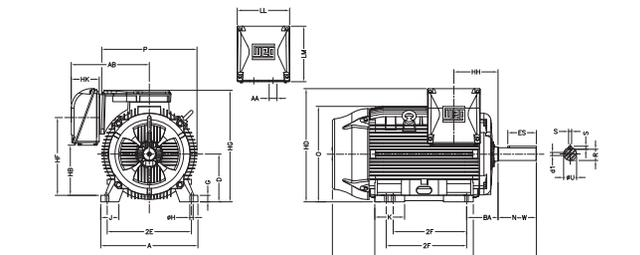
Amazon 213T a 326T



Amazon 364T a 444/5T



Amazon 445/7T a 586/7T



Datos Mecánicos

W22 - Tablas Mecánicas

Armazón	Montaje de Patas											Cuaña				Salida de flecha			
	ZE	ZF	H	BA	A	B	C	D	G	J	O	K	P	T	S	R	ES	N-W	U
	(mm)	(mm)	(mm)	(mm)	(mm)	(mm)	(mm)	(mm)	(mm)	(mm)	(mm)	(mm)	(mm)	(mm)	(mm)	(mm)	(mm)	(mm)	(mm)
143T	5.500 (139,70mm)	4.000 (101,60mm)	0.341 (8,74mm)	2.250 (57,15mm)	6.407 (164,05mm)	5.157 (131,80mm)	13.346 (339,00mm)	3.500 (88,90mm)	0.354 (8,99mm)	1.437 (36,50mm)	2.127 (54,00mm)		7.047 (178,59mm)		0.187 (4,75mm)	0.767 (19,43mm)	2.250 (57,15mm)	2.250 (57,15mm)	0.875 (22,23mm)
145T	5.500 (139,70mm)	4.000 (101,60mm)	0.406 (10,31mm)	2.250 (57,15mm)	6.407 (164,05mm)	5.157 (131,80mm)	13.346 (339,00mm)	3.500 (88,90mm)	0.354 (8,99mm)	1.437 (36,50mm)	2.127 (54,00mm)		7.047 (178,59mm)	1.772 (45,01mm)	0.250 (6,35mm)	0.984 (25,00mm)	2.250 (57,15mm)	2.250 (57,15mm)	0.875 (22,23mm)
182T	7.500 (190,50mm)	5.500 (139,70mm)	0.406 (10,31mm)	3.000 (76,20mm)	8.661 (219,90mm)	7.367 (187,10mm)	16.821 (427,40mm)	4.500 (114,30mm)	0.394 (9,99mm)	1.594 (40,40mm)	2.347 (59,60mm)		8.740 (222,00mm)		0.250 (6,35mm)	0.984 (25,00mm)	2.250 (57,15mm)	2.250 (57,15mm)	0.875 (22,23mm)
213T	8.500 (215,90mm)	6.500 (165,10mm)	0.406 (10,31mm)	3.000 (76,20mm)	9.764 (248,00mm)	8.460 (215,90mm)	17.920 (454,40mm)	5.250 (133,35mm)	0.394 (9,99mm)	1.594 (40,40mm)	2.347 (59,60mm)		8.740 (222,00mm)	1.772 (45,01mm)	0.311 (7,95mm)	1.201 (30,50mm)	2.400 (61,00mm)	2.400 (61,00mm)	0.875 (22,23mm)
215T	8.500 (215,90mm)	6.500 (165,10mm)	0.406 (10,31mm)	3.000 (76,20mm)	9.764 (248,00mm)	8.460 (215,90mm)	17.920 (454,40mm)	5.250 (133,35mm)	0.394 (9,99mm)	1.594 (40,40mm)	2.347 (59,60mm)		8.740 (222,00mm)	1.772 (45,01mm)	0.311 (7,95mm)	1.201 (30,50mm)	2.400 (61,00mm)	2.400 (61,00mm)	0.875 (22,23mm)
254T	10.000 (254,00mm)	8.252 (209,60mm)	0.406 (10,31mm)	4.250 (107,95mm)	12.147 (308,00mm)	10.800 (274,30mm)	23.211 (589,50mm)	6.250 (158,75mm)	0.427 (10,91mm)	1.688 (42,80mm)	2.519 (64,00mm)		9.519 (242,00mm)	1.772 (45,01mm)	0.375 (9,53mm)	1.406 (35,70mm)	2.750 (70,00mm)	2.750 (70,00mm)	0.875 (22,23mm)
256T	10.000 (254,00mm)	8.252 (209,60mm)	0.406 (10,31mm)	4.250 (107,95mm)	12.147 (308,00mm)	10.800 (274,30mm)	23.211 (589,50mm)	6.250 (158,75mm)	0.427 (10,91mm)	1.688 (42,80mm)	2.519 (64,00mm)		9.519 (242,00mm)	1.772 (45,01mm)	0.375 (9,53mm)	1.406 (35,70mm)	2.750 (70,00mm)	2.750 (70,00mm)	0.875 (22,23mm)
284T	11.000 (279,40mm)	9.500 (241,30mm)	0.511 (13,00mm)	4.750 (120,65mm)	13.780 (350,00mm)	12.420 (315,00mm)	25.061 (637,40mm)	6.750 (171,75mm)	0.457 (11,60mm)	1.811 (45,90mm)	2.619 (66,50mm)		10.169 (258,00mm)	1.772 (45,01mm)	0.500 (12,70mm)	1.594 (40,40mm)	3.000 (76,20mm)	3.000 (76,20mm)	0.875 (22,23mm)
286T	11.000 (279,40mm)	9.500 (241,30mm)	0.511 (13,00mm)	4.750 (120,65mm)	13.780 (350,00mm)	12.420 (315,00mm)	25.061 (637,40mm)	6.750 (171,75mm)	0.457 (11,60mm)	1.811 (45,90mm)	2.619 (66,50mm)		10.169 (258,00mm)	1.772 (45,01mm)	0.500 (12,70mm)	1.594 (40,40mm)	3.000 (76,20mm)	3.000 (76,20mm)	0.875 (22,23mm)
324T	12.500 (317,50mm)	10.500 (266,70mm)	0.657 (16,68mm)	5.250 (133,35mm)	15.575 (395,00mm)	14.210 (360,50mm)	28.120 (714,00mm)	7.000 (177,80mm)	0.500 (12,70mm)	1.968 (50,00mm)	2.719 (69,00mm)		10.819 (275,00mm)	1.772 (45,01mm)	0.500 (12,70mm)	1.594 (40,40mm)	3.250 (82,80mm)	3.250 (82,80mm)	0.875 (22,23mm)
326T	12.500 (317,50mm)	10.500 (266,70mm)	0.657 (16,68mm)	5.250 (133,35mm)	15.575 (395,00mm)	14.210 (360,50mm)	28.120 (714,00mm)	7.000 (177,80mm)	0.500 (12,70mm)	1.968 (50,00mm)	2.719 (69,00mm)		10.819 (275,00mm)	1.772 (45,01mm)	0.500 (12,70mm)	1.594 (40,40mm)	3.250 (82,80mm)	3.250 (82,80mm)	0.875 (22,23mm)
364/5T	14.010 (355,00mm)	11.200/13.200 (285,00/335,00mm)	0.660 (16,76mm)	5.275 (134,25mm)	17.365 (441,50mm)	16.220 (413,00mm)	32.270 (820,00mm)	8.000 (203,20mm)	0.500 (12,70mm)	2.000 (50,80mm)	2.819 (71,60mm)		11.469 (291,50mm)	1.772 (45,01mm)	0.625 (15,88mm)	1.844 (46,80mm)	3.500 (88,90mm)	3.500 (88,90mm)	0.875 (22,23mm)
364/5T	14.010 (355,00mm)	11.200/13.200 (285,00/335,00mm)	0.660 (16,76mm)	5.275 (134,25mm)	17.365 (441,50mm)	16.220 (413,00mm)	32.270 (820,00mm)	8.000 (203,20mm)	0.500 (12,70mm)	2.000 (50,80mm)	2.819 (71,60mm)		11.469 (291,50mm)	1.772 (45,01mm)	0.625 (15,88mm)	1.844 (46,80mm)	3.500 (88,90mm)	3.500 (88,90mm)	0.875 (22,23mm)
404/5T	15.984 (405,98mm)	12.244/14.500 (311,00/368,00mm)	0.623 (15,82mm)	5.921 (150,25mm)	19.921 (506,20mm)	18.380 (466,20mm)	36.717 (932,00mm)	8.100 (205,70mm)	0.500 (12,70mm)	2.000 (50,80mm)	2.819 (71,60mm)		12.119 (307,50mm)	1.772 (45,01mm)	0.625 (15,88mm)	1.844 (46,80mm)	3.750 (95,25mm)	3.750 (95,25mm)	0.875 (22,23mm)
404/5T	15.984 (405,98mm)	12.244/14.500 (311,00/368,00mm)	0.623 (15,82mm)	5.921 (150,25mm)	19.921 (506,20mm)	18.380 (466,20mm)	36.717 (932,00mm)	8.100 (205,70mm)	0.500 (12,70mm)	2.000 (50,80mm)	2.819 (71,60mm)		12.119 (307,50mm)	1.772 (45,01mm)	0.625 (15,88mm)	1.844 (46,80mm)	3.750 (95,25mm)	3.750 (95,25mm)	0.875 (22,23mm)
444/5T	18.000 (457,20mm)	14.500/16.500 (368,00/419,00mm)	0.810 (20,57mm)	7.500 (190,50mm)	21.500 (546,50mm)	20.315 (516,65mm)	42.200 (1071,00mm)	8.100 (205,70mm)	0.500 (12,70mm)	2.000 (50,80mm)	2.819 (71,60mm)		12.119 (307,50mm)	1.772 (45,01mm)	0.625 (15,88mm)	1.844 (46,80mm)	4.000 (101,60mm)	4.000 (101,60mm)	0.875 (22,23mm)
444/5T	18.000 (457,20mm)	14.500/16.500 (368,00/419,00mm)	0.810 (20,57mm)	7.500 (190,50mm)	21.500 (546,50mm)	20.315 (516,65mm)	42.200 (1071,00mm)	8.100 (205,70mm)	0.500 (12,70mm)	2.000 (50,80mm)	2.819 (71,60mm)		12.119 (307,50mm)	1.772 (45,01mm)	0.625 (15,88mm)	1.844 (46,80mm)	4.000 (101,60mm)	4.000 (101,60mm)	0.875 (22,23mm)
445/7T	18.000 (457,20mm)	14.500/16.500 (368,00/419,00mm)	0.810 (20,57mm)	7.500 (190,50mm)	21.500 (546,50mm)	20.315 (516,65mm)	42.200 (1071,00mm)	8.100 (205,70mm)	0.500 (12,70mm)	2.000 (50,80mm)	2.819 (71,60mm)		12.119 (307,50mm)	1.772 (45,01mm)	0.625 (15,88mm)	1.844 (46,80mm)	4.000 (101,60mm)	4.000 (101,60mm)	0.875 (22,23mm)
445/7T	18.000 (457,20mm)	14.500/16.500 (368,00/419,00mm)	0.810 (20,57mm)	7.500 (190,50mm)	21.500 (546,50mm)	20.315 (516,65mm)	42.200 (1071,00mm)	8.100 (205,70mm)	0.500 (12,70mm)	2.000 (50,80mm)	2.819 (71,60mm)		12.119 (307,50mm)	1.772 (45,01mm)	0.625 (15,88mm)	1.844 (46,80mm)	4.000 (101,60mm)	4.000 (101,60mm)	0.875 (22,23mm)
447/9T	20.000 (508,00mm)	16.000/18.000 (406,40/457,20mm)	1.100 (27,94mm)	8.500 (215,90mm)	24.724 (627,90mm)	23.538 (597,90mm)	46.517 (1181,20mm)	8.100 (205,70mm)	0.500 (12,70mm)	2.000 (50,80mm)	2.819 (71,60mm)		12.119 (307,50mm)	1.772 (45,01mm)	0.625 (15,88mm)	1.844 (46,80mm)	4.250 (108,00mm)	4.250 (108,00mm)	0.875 (22,23mm)
447/9T	20.000 (508,00mm)	16.000/18.000 (406,40/457,20mm)	1.100 (27,94mm)	8.500 (215,90mm)	24.724 (627,90mm)	23.538 (597,90mm)	46.517 (1181,20mm)	8.100 (205,70mm)	0.500 (12,70mm)	2.000 (50,80mm)	2.819 (71,60mm)		12.119 (307,50mm)	1.772 (45,01mm)	0.625 (15,88mm)	1.844 (46,80mm)	4.250 (108,00mm)	4.250 (108,00mm)	0.875 (22,23mm)
L447/9T	20.000 (508,00mm)	16.000/18.000 (406,40/457,20mm)	1.100 (27,94mm)	8.500 (215,90mm)	24.724 (627,90mm)	23.538 (597,90mm)	46.517 (1181,20mm)	8.100 (205,70mm)	0.500 (12,70mm)	2.000 (50,80mm)	2.819 (71,60mm)		12.119 (307,50mm)	1.772 (45,01mm)	0.625 (15,88mm)	1.844 (46,80mm)	4.250 (108,00mm)	4.250 (108,00mm)	0.875 (22,23mm)
504/5T	20.000 (508,00mm)	16.000/18.000 (406,40/457,20mm)	1.100 (27,94mm)	8.500 (215,90mm)	24.724 (627,90mm)	23.538 (597,90mm)	46.517 (1181,20mm)	8.100 (205,70mm)	0.500 (12,70mm)	2.000 (50,80mm)	2.819 (71,60mm)		12.119 (307,50mm)	1.772 (45,01mm)	0.625 (15,88mm)	1.844 (46,80mm)	4.250 (108,00mm)	4.250 (108,00mm)	0.875 (22,23mm)
504/5T	20.000 (508,00mm)	16.000/18.000 (406,40/457,20mm)	1.100 (27,94mm)	8.500 (215,90mm)	24.724 (627,90mm)	23.538 (597,90mm)	46.517 (1181,20mm)	8.100 (205,70mm)	0.500 (12,70mm)	2.000 (50,80mm)	2.819 (71,60mm)		12.119 (307,50mm)	1.772 (45,01mm)	0.625 (15,88mm)	1.844 (46,80mm)	4.250 (108,00mm)	4.250 (108,00mm)	0.875 (22,23mm)
586/7T	23.000 (584,20mm)	18.000/21.000 (457,20/533,40mm)	1.181 (30,00mm)	10.000 (254,00mm)	30.528 (776,00mm)	29.312 (743,00mm)	55.027 (1402,00mm)	8.100 (205,70mm)	0.500 (12,70mm)	2.000 (50,80mm)	2.819 (71,60mm)		12.119 (307,50mm)	1.772 (45,01mm)	0.625 (15,88mm)	1.844 (46,80mm)	4.500 (114,30mm)	4.500 (114,30mm)	0.875 (22,23mm)
586/7T	23.000 (584,20mm)	18.000/21.000 (457,20/533,40mm)	1.181 (30,00mm)	10.000 (254,00mm)	30.528 (776,00mm)	29.312 (743,00mm)	55.027 (1402,00mm)	8.100 (205,70mm)	0.500 (12,70mm)	2.000 (50,80mm)	2.819 (71,60mm)		12.119 (307,50mm)	1.772 (45,01mm)	0.625 (15,88mm)	1.844 (46,80mm)	4.500 (114,30mm)	4.500 (114,30mm)	0.875 (22,23mm)

Armazón	Caja de terminales										d1	Rodamientos															
	AB	HB	HF	HG	HH	HE	LL	LM	LA	RA		D.E.	N.D.E.														
143T	6.181 (157,00mm)	7.728 (196,20mm)	8.500 (215,90mm)	9.250 (235,25mm)	10.000 (254,00mm)	10.750 (273,25mm)	11.500 (292,25mm)	12.250 (311,25mm)	13.000 (330,25mm)	13.750 (349,25mm)	14.500 (368,25mm)	15.250 (387,25mm)	16.000 (406,25mm)	16.750 (425,25mm)	17.500 (444,25mm)	18.250 (463,25mm)	19.000 (482,25mm)	19.750 (501,25mm)	20.500 (520,25mm)	21.250 (539,25mm)	22.000 (558,25mm)	22.750 (577,25mm)	23.500 (596,25mm)	24.250 (615,25mm)	25.000 (634,25mm)	25.750 (653,25mm)	26.500 (672